

Mini-excavators

up to 6 ton





Every construction site is different. That's why Wacker Neuson offers a wide selection of mini excavators, ranging from one to sixtons, to fit the job. The rugged and reliable machines offer excellent breakout force for the toughest conditions and provide the power, maneuverability and stability to get the job done in less time and effort.

The track models, with or without rear projection, are easy to operate and offer spacious cabs, ergonomic controls and excellent all-around visibility. Each machine is designed with purpose and precision to ensure you have what you need to manage any situation. Whatever you need to do; dig, backfill or move material, Wacker Neuson has the right excavator to efficiently accomplish the task at hand.



Wacker Neusonall it takes!

No matter what challenges you face, Wacker Neuson has all it takes. We offer customers across the globe a comprehensive range of equipment designed for applications across construction, landscape, agriculture, industrial and municipal industries. In addition to our excavators, our diverse range of products includes concrete technology, compaction equipment, light towers, generators, pumps, heaters, skid steers, compact and utility track loaders, wheel loaders, telehandlers and dumpers. Wacker Neuson products are sold, rented and serviced by a quality dealer network near you.



Find a Dealer



wackerneuson.com

Contents

Conventional Tracked Excavators

803 Dual Power	4
ET20	12
ET42	26
ET58	26

Tracked Zero Tail Excavators*

EZ17	8
EZ26	16
EZ36	22
EZ50	26

Configurations

34

Technical Data

36



The smallest with emission-free capabilities: 803 mini-excavator.

Jamocieno

	803
Shipping weight (Ib)	2,182–2,396
Max. digging depth (in)	69.5
Engine output (hp)	15.4

Extending your options:

803 Dual Power tracked excavator.



Dual Power – Emission-free Operation

As an option to the on-board diesel engine, the 803 excavator can be operated via an electro-hydraulic power unit. Simply connect the HPU8 and continue working with the same performance. This allows flexibility for various work situations and increases the range of applications in enclosed spaces and urban areas. To carry the power unit (HPU) to the job site, simply attach it to the dozer blade of the excavator.



Fold-down ROPS

The Roll-Over-Protection-Structure (ROPS) serves as protection for the operator. For low clearance heights or for easier transportation of the machine, the ROPS bar can be easily folded down toward the front of the machine.



Standard Auxiliary Hydraulics

The standard one-way auxiliary hydraulics offers more flexibility for breaker operation. It can also be converted to two-way auxiliary hydraulics for swing bucket applications. The 803 excavator is ideal for demolition and renovation work in confined spaces.



Class-leading Engine Performance

Designed for excavating professionals, the 803 features a proven 3-cylinder diesel engine that is an efficient, economical and reliable powerhouse.



- dozer blade extension
- Compact dimensions
- Thermal stability at ambient temperatures up to 113°F (45°C)





Compact, powerful and maneuverable:

EZ17 zero tail mini excavator.

	EZ17
Shipping weight (lb)	3,519-4,017
Max. digging depth (in)	98.0
Engine output (hp)	17.2

High performance and efficiency:

EZ17 zero tail excavator.



Protected Stick and Lifting Arm Cylinders

The stick and lifting arm cylinders are attached to the upper side of the boom, to reduce damage either by collision with the dozer blade or by the material being handled. This saves money and promotes safety.



Easy Maintenance

The EZ17 is ideal for daily use, with easy and convenient maintenance access and serviceability. A 17 mm wrench is all that is required to access the most important components, right on the job site.



Powerful Drive System with LUDV

The powerful drive system combines with a load-sensing hydraulic system (LUDV) to deliver quick working cycles, greater application flexibility, and easier control for comfortable and fatigue-free operation of the excavator. No matter what the load to be moved, the control movements on the joystick stay the same. Along with increased operating comfort, this results in high performance while reducing fuel consumption.



Hydraulic Joystick Operation

The durable, ergonomically-designed joysticks, which work completely proportionally, expand the functions for controlling the excavator. The operator can carry out movements more accurately and work with increased precision.



Versatility

- Two lifting points on the roof
- Additional control circuits allow for easy operation of attachments
- Canopy with roof window
- Load-holding function and optional overload valves with hose burst protection
- Telescopic undercarriage and dozer blade extension for optimal maneuverability in confined spaces

Safety

 Optimally protected stick and lifting arm cylinders

Performance

- Two travel speeds
- Hydraulic joystick operation
- Best stability and solid steel construction

Maintenance

 Very easy maintenance and disassembly of the canopy and covers

Efficiency

- Easy transport with a trailer
- 100% Zero Tail: no rear projection, ideal for work directly against walls and borders*
- Thermal stability at ambient temperatures up to 113°F (45°C)
- Powerful drive system with LUDV





Best-in-class performance: ET20 tracked mini excavator.

	ET20
Shipping weight (lb)	4,105-4,810
Max. digging depth (in)	105.6
Engine output (hp)	17.2

Performance

- Two travel speeds
- Powerful diesel engine

Maintenance

Easy service and maintenance access

Safety

Laterally raised cast bumper

Efficiency

- Two lifting points on the roof
- Powerful drive system
- Compact dimensions
- Thermal stability at ambient temperatures up to 113°F (45°C)
- Easy transport with a small trailer

Comfort

- Doors on both sides for easy entry and exit
- Comfortable, fully enclosed operator cab with skylight for an optimal view upwards
- Innovative front windshield system
- Hydraulically controlled drive pedals for comfortable, precise control
- Hydraulic joystick operation
- Easy to disassemble canopy / cabin

Versatility

- Hydraulic telescopic undercarriage
 with dozer blade extension
- Numerous attachments can be used



Job site proven features and performance:

ET20 tracked excavator.




Hydraulically Operated Pedals

The hydraulically pilot-operated throttle pedals provide comfortable and precise control without mechanical wear and allow hands to remain free for other functions. This saves time and increases operator comfort.



Powerful Drive System

The high-performance drive system provides maximum power to the excavator at every point of operation, adding up to 30% more power for improved performance.



Telescopic Undercarriage with Dozer Blade Extension

The hydraulically telescoping undercarriage with a maximum outer width of 51.2 inches provides stability. It can quickly be retracted to a width of 39 inches. The foldable dozer blade extension allows for convenient adjustment to job site conditions, and the extension elements are always connected to the machine to avoid loss.



Comfortable Cab

The large, fully enclosed and tiltable cab with roof window offers the operator an optimal 360° visibility of the work area, as well as colleagues and any dangers on the job site. The cab can be easily disassembled for service and repair work, while maintaining all hydraulic functions of the excavator.



Comfortable operation: EZ26 minimal tail swing excavator.

	EZ26
Shipping weight (lb)	5,467-5,952
Max. digging depth (in)	110.5
Engine output (hp)	19.6

Quality

- Optimized hose routing for longer service life and protection from the outside
- Thermal stability enables 100% output with an ambient temperature of up to 113°F (45°C)
- Flexible cylinder rod protection
 remains intact after contact

Versatility

- Two lifting points for the whole machine on the cab/canopy
- Minimal tail swing design for working next to obstacles and walls*
- Auxiliary control circuits for equipping attachments

Performance

- Increased performance and digging depth enhances efficiency
- LUDV hydraulic system enables easy and precise control
- Cab includes air-conditioning -

Efficiency

- Automatic idling speed reduces fuel consumption and emissions
- Easy attachment change from the cab
- Easy access to all maintenance and servicing points from the ground
- Convenient transport with a trailer

WRICKE

Designed for job site flexibility:

EZ26 minimal tail swing excavator.



Increased performance

The EZ26 provides higher performance and digging capabilities, plus lifting strength and stability typically found in larger models.



Minimal Tail Swing

With the compact design and exceptional maneuverability, the EZ26 can efficiently work in confined areas and can swivel without coming in contact with walls and other obstructions.




Load Sensing

The load-sensing hydraulic system (LUDV) regulates the flow rate according to demand, providing precise control regardless of the load. This allows for fast working cycles, greater application flexibility and easier, more comfortable operation.



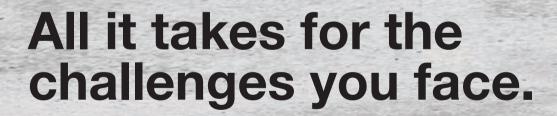
Compact Design

With the compact design, the excavator can easily be taken from one job site to the next. And when working, the machine can maneuver anywhere easily and quickly, even in confined spaces, for high efficiency in every application.



Comfort Cab and Visibility

Everything is in view and within reach thanks to the jog dial operation and large clear display. The operator has full 360° visibility around the machine and job site. Communication is optimized through the side windows, which open on both sides, as well as the two-piece front windshield.



1050



803





ET20



WACKER

EZ<mark>2</mark>6





Compact and productive: EZ36 minimal tail swing excavator.

	EZ36
Shipping weight (lb)	7,782-9,801
Max. digging depth (in)	137.7
Engine output (hp)	24.4

Comfort

- Innovative, two-part front windshield system
- Jog Dial system
- Comfortable, fully enclosed cab
- Hydraulic joystick operation
- Hydraulically controlled drive pedals
- Powerful air-conditioning system
- Radio with Bluetooth (optional)
- USB port

Efficiency

- Optimized drive concept
- Thermal stability with ambient temperature up to 113°F (45°C)
- Minimal tail swing design
- Transport on trailer
- Compact dimensions

Maintenance

- Easy service and maintenance access
- Tiltable and detachable cab

67

Dirt-repellent travel gear

Safety

- Eight tie-downs
- Enhanced stability due to the externally guided rollers and additional rear counter weight
- Flexible cylinder rod protection

Versatility

- ISO/SAE control pattern changeover valve
- Hydraulic thumb for additional gripping function (optional)
- Hydraulic, angle dozer blade with a floating position (optional)

Maximum efficiency:

EZ36 minimal tail swing excavator.



Optimized Drive Concept

The well thought-out drive concept with optimized engine-pump management allows quick and precise control of the excavator. Work cycles of up to 15 percent faster are possible. The powerful diesel engine features low fuel consumption and requires no exhaust aftertreatment.



Comfortable Cab

The large, fully enclosed and tiltable cab with roof window offers the operator an optimal 360° view of the work area, as well as colleagues and any dangers on the job site. The cab can be easily disassembled for service and repair work, while maintaining all hydraulic functions of the excavator.



Jog Dial

Familiar from the automotive industry, the jog dial system includes a clear display and allows intuitive selection of the right operating settings via push button. A keypad provides additional settings.



Mode Selection

ECO mode is the standard for efficient and fuel-saving work. HI mode provides maximum pump performance and fast, powerful work. LOW mode delivers high accuracy for precise work.

0

The boost for your construction site: ET42, EZ50, and ET58 tracked excavators.

1.

07.8

	ET42	EZ <mark>50</mark>	ET58
Shipping weight (lb)	8,415-10,161	10,840-12,024	10,619-12,412
Max. digging depth (in)	139.6	144.4	158.2
Engine output (hp)	43.6	43.6	44.8

Excavating made easy:

ET42, EZ50, and ET58 at a glance.

Safety

- Active Working Signal AWS: visual warning signal for the surroundings
- LED work lights -
- Ten tie-downs
- Windshield wiper motor integrated in A-pillar
- Flexible cylinder rod protection

Comfort

- High cab comfort with excellent ergonomics and air-conditioning system
- 7-inch display in combination with reversing camera (ET58 only)
- Radio with Bluetooth (optional)
- USB port

Efficiency

- Load Sensing Flow Sharing: precise control regardless of the load
- 3-point kinematics: a new level of productivity
- Compact dimensions
- Zero Tail (EZ50): working without a rear projection*

WACKER

Guided track rollers outside

*Counter weight adds rear projection



Maintenance

- Protected hose routing through the swivel console
- Optimal access to all maintenance and service points

Versatility

- Hydraulic quick coupler
- Hydraulic thumb (optional)
- Hydraulic angle dozer blade (optional)
- Innovative front windshield system

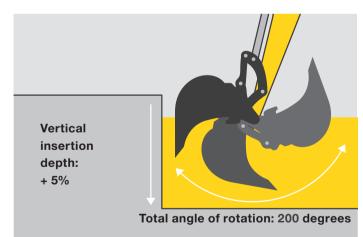
Taking your work to a new level:

ET42, EZ50, ET58 tracked excavators.



Load Sensing Flow Sharing

Load Sensing Flow Sharing enables precise and efficient control of the excavator. The machine adjusts to the load and the joystick movements are always kept the same for the operator. The hydraulics work more efficiently, saving energy and costs, as well as making operation easier. Load-sensing systems help to regulate the flow rate according to demand. The less power is used, the lower the fuel consumption.



3-point Kinematics

With 3-point kinematics, the conventional bucket linkage has been taken to a new level. This "3-bolt" design extends the bucket's angle of rotation to 200 degrees - 10% more than conventional bucket linkage. This increases the vertical dig depth as well as the digging forces. This eliminates the need to reposition the excavator as often, significantly increasing efficiency.



Hydraulic Quick Coupler and Diverter Valve

The hydraulic quick connect system comes standard and allows the operator to change the attachment from the cab. The diverter valve on the auxiliary hydraulic line lets the operator switch between the operational thumb and another attachment, such as a breaker, without disconnecting the hoses, saving time between tasks.



Flexible Cylinder Rod Protection

Plastic rails protect the cylinders and the cylinder rods, which lengthens their service life and saves costs. The flexible plastic returns to its original shape after an impact, maintaining functionality and appearance.



Active Working Signal (AWS)

The red LED strip running diagonally over the engine hood lights up when the joystick control is pressed down. This signals to bystanders that the excavator is ready for operation and can be moved at any time.



Visibility

With an offset-boom, a lower-side glass window and a sloped hood, the operator can see the front of both tracks from the seat, providing a complete view of the boom and attachment, as well as the working area. Further enhancing visibility are large windows and a lighting package that includes LED chassis and work lights.



Comfort Cab

Inside the cab, operators will find everything they need for a comfortable day's work, including a padded seat, ergonomic grips and plenty of foot and head room. The joystick and jog dial are conveniently located and include an electronic ISO/SAE changeover switch within reach. Cab climate control includes air conditioning, as well as unique windshield design to control fresh air in the cab for ventilation and improve job site communication.

Attachments:

Quick hitch systems.



Hydraulic Quick Coupler and Easy Lock

With the Hydraulic Quick Coupler (HQC) and Easy Lock system, the operator can change the attachment in just a few seconds with the press of a button in the cab. The HQC system is productive, comfortable and safer because the operator stays in the cab while

swapping out buckets and other tools. The versatile pin grabber design enables use of a wide range of competitive bucket sizes across the market. The coupler has the ability to reverse the bucket allowing the operator to excavate against walls and under pipes.

Mechanical Quick Coupler

Compared to direct pin systems, the mechanical coupler offers economy and efficiency with reduced attachment change times The simple design is user-friendly and easy to maintain.



The right machine for every application!

Bucket Types

Wacker Neuson offers different types of buckets for excavating, back filling, transporting, and shaking off soils or other bulk materials. To be ready for any situation there are a number of bucket options available from your local Wacker Neuson dealer.



Bucket with teeth



Ditch or trench cleaning bucket



Swivel bucket incl. hydraulic hoses and couplings



Hydraulic Breakers

Our hydraulic breakers are ideal for demolition and renovation work. The energy recovery system offers a high level of productivity, with the output remaining constant and reliably high.



Hydraulic Thumb

The optional hydraulic thumb kit enhances the versatility of the mini excavator by enabling the operator to grip and position objects in coordination with the bucket.

Configurations

Cab

	803 dual.power	EZ17	ET20	EZ26	EZ36	ET42	EZ50	ET58
Canopy	-	٠	٠	٠	٠	٠	٠	•
Cab	-	-	0	0	0	0	0	0
Air conditioning	-	-	-	0	0	0	0	0
Radio incl. Bluetooth hands-free system	-	-	0	0	0	0	0	0
Radio preparation incl. wiring and speakers	-	-	0	0	0	0	0	0
Rear camera	-	-	-	-	-	-	-	•
FOPS protective grating level 1	-	0	0	-	-	-	-	_
Front window protective grating	-	-	0	0	0	0	0	0
Shatter protection	0	0	0	0	0	0	0	0

Hydraulics

	803 dualpower	E217	ET20	EZ <mark>26</mark>	EZ36	ET42	EZ50	ET58
Auxiliary hydraulics	•	٠	٠	٠	٠	٠	٠	•
Flat-faced coupler	٠	٠	•	٠	٠	٠	٠	•
Proportional control, AUX I	_	-	-	٠	٠	٠	٠	•
Diverter valve, thumb preparation	-	-	-	٠	٠	٠	٠	•
ISO/SAE control pattern change over valve	-	٠	٠	٠	٠	٠	٠	•

Security

	803 dual.power	EZ17	ET20	EZ26	EZ36	ET42	EZ50	ET58
EquipCare Telematics (hardware)	٠	٠	٠	٠	٠	٠	٠	•
EquipCare Telematics (subscription)	0	0	0	0	0	0	0	0
EquipCare Dual ID (keypad)	0	0	0	0	0	0	0	0

lacksquare Standard $\,\,\odot\,$ Optional (editions or spare parts) - Not available

Miscellaneous

	803 dual_power	EZ17	ET20	EZ26	EZ36	ET42	EZ50	ET58
Angle dozer blade	-	-	-	_	0	0	0	0
Auto idle	-	-	-	•	•	٠	٠	•
AWS (Active Working Signal)	-	-	-	_	-	٠	٠	•
Counterweight	-	•	•	•	•	٠	•	•
Drive signal	•	•	•	•	•	٠	٠	•
Front and rear work lights	-	0	0	0	0	0	0	0
LED boom work lights	-	٠	٠	٠	٠	٠	٠	٠
Long dipper stick	-	٠	•	٠	•	•	٠	٠
Outside rearview mirrors	-	0	0	0	0	0	0	0
Telescopic undercarriage	٠	•	•	-	-	-	-	-
Attachments	803 dualtpower	EZ17	ET20	EZ26	EZ <mark>36</mark>	ET 42	EZ50	ET58
Mechanical Quick Coupler (MQC)	0	0	0	٠	-	-	-	-
Hydraulic Quick Coupler (HQC)	-	-	-	-	•	٠	٠	•
Hydraulic Thumb Kit	_	0	0	0	0	0	0	0
Hydraulic Breaker Kit	0	0	0	0	0	0	0	0



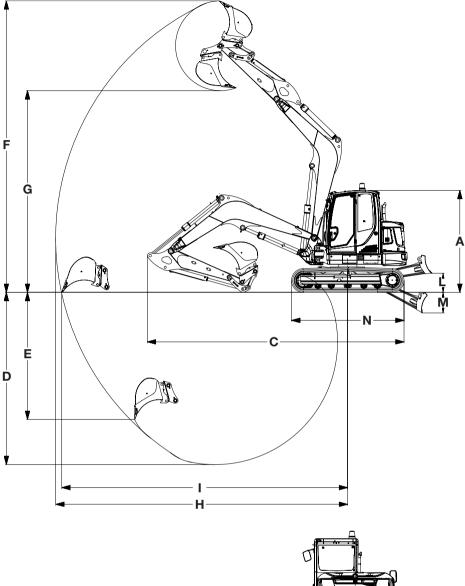
With Equipcare your excavators are always within view.

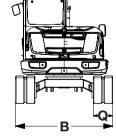
Our Telematics solution, EquipCare, gives your machines a voice. Machines equipped with the Telematics module actively inform you of upcoming maintenance or possible malfunctions. For these machines, our EquipCare Dual ID is also available as an option. This is an electronic access control. You can set exactly who can use your machines, increasing security on your construction site.

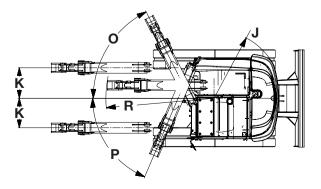
Dimensions.

Unit B03 alloward alloward E217 E120 E228 E239 E142 A Height Im, m P3 P3 P33 P044 P35 P449 P449 P449 B With undercarriage retracted (m) Image of the p449 P449<	
A Height (mm) (2.26) (2.26) (2.26) (2.44) (7.49) (2.49) B Witht undercarriage retracted tradscattres) (mn) 27.6 (700) 77.8 (700) 33 (900) 33 (1900) 30 (1900) 60.1 (1900) (8.8.3) (1900) (6.49) B Witht undercarriage retracted only theory stock (mn) 33.9 (2.828) (700) (1900) (15.20) - - - - C Transport length (ong disper stock) (mn) 11.3 (2.828) (11.40) 11.4 (3.561) 14.11 155.8 (4.211) 27.7 (5.500) (700) </th <th>_</th>	_
B tracked/tires) (mn) (700) (700) (980) (1,526) (1,750) (1,750) B With undercarriage extends (nn) (880) (3.2) (5.12) (1.300) (1.526) (1.750) (1.750) C Transport length (and piper stick) (mn) (11.3) (11.4) (13.00) (1.6) (2.77) (2.78) D Max. digging depth (and piper stick) (mn) (7.6) (1.763) (1.660) (1.240) (1.374) (1.324) (2.345) D Max. disging depth (ing dipper stick) inn	
B (nm) (iR0) (iR0	
C [standard dipper stick] (mm) [2,223) [2,223) [3,584] (4,049) (4,188) (5,288) (5,148) C Transport length (long dipper stick) im (mm) - - - 155.8 217 (2,213) 203 (3,247) 203 (3,345) D Max. digging depth (long dipper stick) im (mm) 0.9.5 (1,763) 60.4 (1,763) 91.6 (2,283) 102.5 (2,203) 127.6 (3,447) 133.6 (3,345) D Max. digging depth (long dipper stick) im (mm) 5.2 (1,320) 5.7 (1,130) 7.2 (1,132) 5.4 (1,143) 4.4 (1,124) 83.8 (2,200) 83.2 (2,200) 2(2,113) E Max. vertical digging depth (standard dipper stick) im (mm) - - 73.3 (1,845) 72.6 (1,451) 50.4 (1,420) 92.9 (2,200) 90.3 (2,203) F Max. insertion height (standard dipper stick) im (mm) - - - 73.8 (3,859) 72.6 (4,280) 50.4 (2,200) 90.3 (2,203) 90.3 (2,203) 90.3 (2,203) 90.3 (2,203) 90.3 (2,203) 90.3 (2,203) 90.3 (2,773) 91.00.4 (4,207)	
c (mm) - - (3.551) - (4.211) (6.503) (6.156) D Max. digging depth (standard dipper sitck) in (mm) 0.9.5 69.4 91.6 (2.2483) (2.2483) (2.2693) (3.247) (3.345) D Max. digging depth (ong dipper sitck) in (mm) - - 98 (2.483) (2.2483) (2.2693) (3.247) (3.345) E Max. digging depth (ong dipper sitck) in (mm) - - - 98 (1.713) (1.660) (1.124) (3.345) (2.133) E Max. vertical digging depth (ong dipper sitck) in (mm) - - 7.3.3 (7.8.6) (1.450) (1.280) (2.283)	
D (standard dpper sitek) (mm) (1,763) (2,326) (2,483) (2,603) (3,247) (3,345) D Max. digging depth (tong dipper sitek) (m) (mm) - - 98 (2,486) (10.5 (2,863) (11.0.5 (2,863) (13.24) (13.345) E Max. vertical digging depth (standard dipper sitek) in (mm) 52 (1,320) 52 (1,320) 67.4 (1,713) (15.66) (11.24) (2,123) (2,213) E Max. vertical digging depth (standard dipper sitek) in (mm) - - 7.3.3 (1,863) 72.6 (1,863) 50.4 (1,151) (12.80) (2,293) F Max. insertion height (standard dipper sitek) in (mm) - - 140.8 (3,676) 155.9 (3,859) 168.5 (4,280) 200 (5,080) 210.4 (5,344) G Max. insertion height (tong dipper sitek) in (mm) - - 140.8 (3,576) 155.9 (3,959) 168.5 (4,280) 200 (5,080) 210.4 (5,344) G Max. dumping height (ing dipper sitek) in (mm) - - 100.4 (2,512) 111.7 (2,830) 137.4 (2,833)	
D (ong dipper stick) (mm) - - (2,486) (2,863) (2,804) (3,497) (3,345) E (standard dipper stick) (mm) 52 52 (1,130) (1,120) (2,133) (2,142) (2,123) (2,113) E (standard dipper stick) (mm) - - 73.3 (1,860) (1,124) (2,230) (2,293) F (standard dipper stick) (mm) (2,263) (2,263) (3,345) (1,145) (1,124) (2,230) (2,293) F (standard dipper stick) (mm) (2,263) (2,263) (3,345) (1,164) (1,124) (2,230) (2,243) F (standard dipper stick) (mm) - - - 140.8 (3,355) (168.5 200 (2,144) G Max. insertion height (ong dipper stick) (mm) - - - 140.8 (3,355) (4,220) (5,244) (5,244) G Max. digging radius (ong dipper stick) (mm)	
E (standard dipper stick) (mm) (1,320) (1,713) (1,660) (1,124) (2,123) (2,113) E Max. vertical digging depth (ong dipper stick) in (mm) - - 73.3 (1,863) 72.6 (1,845) 50.4 (1,280) 92.9 (2,2803) 90.3 (2,2803) F Max. insertion height (standard dipper stick) in (mm) 112.5 (2,863) 112.5 (2,863) 136.3 (3,462) 151 (3,385) 188.5 (4,151) 200.0 (5,080) 210.4 (5,214) F Max. insertion height (ong dipper stick) in (mm) 79.2 (2,012) 79.2 (2,012) 95.9 (2,2436) 108.8 (2,713) 131.3 (3,383) 140.7 (3,383) G Max. dumping height (ong dipper stick) in (mm) 79.2 (2,012) 79.2 (2,012) 95.9 (2,2436) 108.8 (2,713) 131.3 (3,383) 140.7 (3,573) G Max. digging radius (ong dipper stick) in (mm) 121.7 (2,012) 150.5 (2,2836) 111.7 (2,2836) 118.2 (2,848) 128.2 (2,483) 145.3 (3,029) 128.5 (3,029) 129.8 (3,028) 229.8 (3,028) 229.8 (3,448) 145.3 (4,129) 129.8 (2,2836) 147.8 145.8 (2	
E (ing dipper stick) (mm) - - (1,863) (1,845) (1,280) (2,360) (2,233) F Max. insertion height (standard dipper stick) in (mm) 112.5 (2,863) 112.5 (2,863) 136.3 (3,462) 151.1 (3,365) 163.4 (4,151) 194.4 (4,927) (2,233) F Max. insertion height (ong dipper stick) in (mm) 79.2 (2,012) 112.5 (2,012) 139.5 (2,243) 161.1 (3,3570) 163.4 (3,365) 194.8 (4,280) (2,000) 210.4 (5,344) G Max. insertion height (ong dipper stick) in (mm) 79.2 (2,012) 79.2 (2,012) 95.9 (2,2436) 106.8 (2,713) 108.8 (2,764) 131.3 (3,336) 140.7 (3,573) G Max. dumping height (ong dipper stick) in (mm) 121.7 (3,090) 151.5 (3,090) 162.6 (2,839) 182.3 (2,431) 137.4 (2,838) 145.8 (3,828) 208.6 (5,289) 218.8 (5,684) H Max. digging radius (ong dipper stick) in (mm) 121.7 (3,090) 151.5 (3,028) 162.6 (4,4129) 189.5 (4,422) 219.8 (5,684) 223.8 (5,684) I Max. reach at ground level (ong dipp	
F (standard dipper strok) (mm() (2,863) (2,863) (3,462) (3,835) (4,151) (4,927) (5,214) F Max. insertion height (ong dipper strok) - - - 140.8 (3,576) 155.9 (3,959) 168.5 (4,280) 200 (5,080) 210.4 (5,384) G Max. dumping height (andard dipper strok) im (mm) 79.2 (2,012) 79.2 (2,012) 26.9 (2,436) 106.8 (2,713) 17.4 (2,836) 140.7 (3,339) G Max. dumping height (ong dipper strok) im (mm) - - 100.4 (2,550) 111.7 (2,836) 113.9 (2,839) 137.4 (3,489) 145.8 (3,703) H Max. digging radius (and gipper strok) im (mm) 121.7 (3,090) 121.7 (3,090) 153.5 (3,090) 162.6 (4,829) 182.2 (4,622) 208.6 (5,298) 21.8 (5,684) H Max. digging radius (ong dipper strok) im (mm) 119.3 (3,028) 119.3 (3,028) 151.5 (3,848) 162.6 (4,031) 182.5 (4,813) 21.8 (5,582) 22.2 2 (2,18.8 (5,587) I Max. reach at ground level (ong dipper strok) im (mm) 119.3 (3,028) 151.5 (
F (tong dipper stick Image: Constraint of the state of the st	
G (standard dipper stick) (mm) (2,012) (2,012) (2,436) (2,713) (2,764) (3,336) (3,573) G Max. dumping height (long dipper stick) in (mm) - - - 100.4 (2,550) 111.7 (2,836) (2,833) (3,748) 145.8 (3,703) H Max. digging radius (standard dipper stick) in (mm) 121.7 (3,090) 121.7 (3,090) 153.5 (3,090) 162.6 (4,129) 182 (4,622) 208.6 (5,298) 216.3 (5,494) H Max. digging radius (standard dipper stick) in (mm) 121.7 (3,028) 151.5 (3,090) 155.5 (4,505) 170 (4,317) 189.5 (5,582) 219.8 (5,584) 223.8 (5,684) I Max. reach at ground level (standard dipper stick) in (mm) 119.3 (3,028) 119.3 (3,028) 151.5 (3,848) 158.7 (4,002) 177.5 (4,603) 221.2 (5,532) 211.8 (5,570) I Max. reach at ground level (long dipper stick) in (mm) 29.4 (747) 29.4 (4,002) 20.0 (4,225) 185.3 (4,706) 222.2 (5,643) 219.4 (5,570 J Min. tail swing radius in (mm) 9.6 (245)<	
G (ing dipper stick) (mm) - - (2,550) (2,836) (2,893) (3,489) (3,703) H Max. digging radius (standard dipper stick) in (mm) 121.7 (3,090) 121.7 (3,090) 121.7 (3,090) 121.7 (3,090) 153.5 (3,899) 162.6 (4,129) 182 (4,622) 208.6 (5,298) 216.3 (5,494) H Max. digging radius (long dipper stick) in (mm) - - 159.4 (4,050) 170 (4,317) 189.5 (4,813) 219.8 (5,582) 223.8 (5,684) I Max. reach at ground level (standard dipper stick) in (mm) 119.3 (3,028) 119.3 (3,028) 151.5 (3,848) 158.7 (4,001) 177.5 (4,508) 212.2 (5,5391) 211.8 (5,379) I Max. reach at ground level (long dipper stick) in (mm) 29.4 (747) 29.4 (747) 29.4 (660) 20.9 (533) 185.3 (4,706) 222.2 (5,643) 219.4 (5,570 J Min. tail swing radius in (mm) 29.4 (245) 29.4 (245) 20.9 (533) 20.3 (516) 24.5 (622) 26.8 (680 19.4 (493) K Max boom offset to center of bucket right in (mm) 9.6 (245) 9.6 (245) 20.9 (533) 20.3 (516)	
H (standard dipper stick) (mm) (3,090) (3,090) (3,899) (4,129) (4,622) (5,298) (5,494) H Max. digging radius (long dipper stick) in (mm) - - - 159.4 (4,050) 170 (4,317) 189.5 (4,813) 219.8 (5,582) 223.8 (5,684) I Max. reach at ground level (standard dipper stick) in (mm) 119.3 (3,028) 119.3 (3,028) 151.5 (3,848) 158.7 (4,002) 177.5 (4,508) 212.2 (5,391) 211.8 (5,379) I Max. reach at ground level (long dipper stick) in (mm) 119.3 (3,028) 151.5 (3,028) 158.7 (4,002) 177.5 (4,031) 212.2 (4,508) 219.4 (5,570) J Max. reach at ground level (long dipper stick) in (mm) 2.9.4 (747) 29.4 (4,002) 26.0 (4,002) 46 (4,225) 32.2 (4,706) 37 52.6 (1,336) J Min. tail swing radius in (mm) 9.6 (245) 9.6 (245) 20.9 (533) 20.3 (516) 24.5 (622) 26.8 (680 19.4 (493) K Max boom offset to center of bucket left in (mm) 11.1 (283) 11.1 (283) 16.4 14.1 (418) 23 (359) 25.6 (584) 20.9	
Image: Normal Constraints (long dipper stick) (mm) - - (4,050) (4,317) (4,813) (5,582) (5,684) Image: Normal Constraints (standard dipper stick) in (standard dipper stick) in (mm) 119.3 (3,028) 119.3 (3,028) 151.5 (3,348) 158.7 (4,031) 177.5 (4,508) 212.2 (5,391) 211.8 (5,379) Image: Normal Constraints (standard dipper stick) in (mm) 119.3 (3,028) 119.3 (3,028) 151.5 (3,348) 158.7 (4,002) 177.5 (4,508) 212.2 (5,391) 211.8 (5,379) Image: Normal Constraints (standard dipper stick) in (mm) - - - 157.6 (4,002) 166.3 (4,225) 185.3 (4,706) 222.2 (5,643) 219.4 (5,570 Jmage: Normal Constraints (long dipper stick) in (mm) 29.4 (747) 29.4 (747) 26.0 (440) 46 (1,169) 32.2 (818) 37 (933) 25.6 (1,336) 37 (1,336) 22.2 (1,336) 37 (1,336) 22.6 (1,336) 37 (1,336) 37 (1,336) </th <th></th>	
I (standard dipper stick) (mm) (3,028) (3,028) (3,848) (4,031) (4,508) (5,391) (5,379) I Max. reach at ground level (long dipper stick) in (mm) - - 157.6 (4,002) 166.3 (4,225) 185.3 (4,706) 222.2 (5,643) 219.4 (5,570 J Min. tail swing radius in (mm) 29.4 (747) 29.4 (747) 26.0 (660) 46 (1,169) 32.2 (818) 37 (933) 52.6 (1,336) K Max boom offset to center of bucket right in (mm) 9.6 (245) 9.6 (245) 20.9 (533) 20.3 (516) 24.5 (622) 26.8 (680 19.4 (493) K Max boom offset to center of bucket left in (mm) 11.1 (283) 11.1 (283) 16.4 14.1 (359) 23 (584) 25.6 (650) 20.9 (531) K Max stacking height of dozer in (mm) 7.6 7.6 10.6 8.5 14.7 15.5 16.4	
I (long dipper stick) (mm) - - (4,002) (4,225) (4,706) (5,643) (5,570 J Min. tail swing radius in (mm) 29.4 (747) 29.4 (747) 29.4 (660) 26.0 (1,169) 46 (1,169) 32.2 (818) 37 (933) 52.6 (1,336) K Max boom offset to center of bucket right in (mm) 9.6 (245) 9.6 (245) 20.9 (533) 20.3 (516) 24.5 (622) 26.8 (680 19.4 (493) K Max boom offset to center of bucket left in (mm) 11.1 (283) 11.1 (283) 16.4 14.1 (359) 23 (584) 25.6 (650) 20.9 (531) K Max stacking height of dozer in (mm) 7.6 7.6 10.6 8.5 14.7 15.5 16.4	
J Min. tail swing radius (mm) (747) (747) (660) (1,169) (818) (933) (1,336) K Max boom offset to center of bucket right in (mm) 9.6 (245) 9.6 (245) 20.9 (533) 20.3 (516) 24.5 (622) 26.8 (680 19.4 (493) K Max boom offset to center of bucket left in (mm) 11.1 (283) 11.1 (283) 16.4 14.1 (359) 23 (584) 25.6 (650) 20.9 (531) L Max stacking height of dozer in (7.6 7.6 10.6 8.5 14.7 15.5 16.4	
K bucket right (mm) (245) (533) (516) (622) (680 (493) K Max boom offset to center of bucket left in (mm) 11.1 (283) 11.1 (283) 16.4 (418) 14.1 (359) 23 (584) 25.6 (650) 20.9 (531) L Max stacking height of dozer in 7.6 7.6 10.6 8.5 14.7 15.5 16.4	
K bucket left (mm) (283) (283) (418) (359) (584) (650) (531) I Max stacking height of dozer in 7.6 7.6 10.6 8.5 14.7 15.5 16.4	
L blade above subgrade (mm) (194) (194) (271) (216) (373) (393) (416)	
M Scraping depth below ground in (mm) 7 (178) 7 (178) 15.4 (390) 11.7 (297) 16.1 (409) 19.9 (505) 22.2 (563)	
N Track length total in (mm) 48 (1,220) 48 (1,220) 63.3 (1,607) 67.2 (1,708) 78 (1,981) 81.24 (2,063) 86.6 (2,199)	
O Max. boom swing angle right ° 56 57 48 50 45 55	
P Max. boom swing angle left ° 55 65 77 75 70 70	
N Q Track width in (mm) 7.1 (180) 7.1 (180) 7.1 (180) 9.1 (230) 9.8 (249) 9.8 (249) 11.8 (300) 13.8 (350)	
Boom swing radius, center in (mm) 42.7 (1,085) 42.7 (1,085) 64.1 (1,627) 65.6 (1,666) 82.7 (2,102) 88.4 (2,245) 85.7 (2,176)	

EZ50	ET58
100.6	100.6
(2,555)	(2,555)
77.2	77.2
(1,961)	(1,961)
_	_
215.4	214.9
(5,471)	(5,458)
216	214.5
(5,486)	(5,448)
136.6	148.3
(3,469)	(3,767)
144.4	158.2
(3,668)	(4,018)
82.2	106.7
(2,088)	(2,710)
89.1	116.3
(2,263)	(2,947)
215.5	226.5
(5,473)	(5,654)
220.6	232.5
(5,603)	(5,905)
144	158.2
(3,657)	(4,018)
149	157.4
(3,784)	(3,998)
233.1	237.9
(5,920)	(6,042)
242.3	247.3
(6,154)	(6,281)
228.3	233.3
(5,799)	(5,926)
235.9	242.9
(5,991)	(6,169)
41.25	51.7
(1,048)	(1,313)
30.1	21.7
(764)	(551)
30.3	22.9
(769)	(5,81)
16.2	16.3
(411)	(439
17.45	17.3
(443)	(439)
98.8	98.8
(2,509)	(2,509)
55	55
70	70
15.7	15.7
(400)	(400)
98.7	94.1
(2,506)	(2,390)







38 **Technical data**

General	Unit	<mark>8</mark> 03	803 dualpower	EZ17	ET20
Shipping weight*	lbs (kg)	2,182–2,396 (932–992)	2,194–2,238 (955–1,015)	3,519-4,017 (1,596-1,822)	4,105-4,810 (1,862-2,182)
Operating weight	lbs (kg)	2,268- 2,458 (1,029-1,089)	2,319- 2,451 (1,052-1,112)	3,801–4,299 (1,724–1,950)	4,420-5,125 (2,005-2,324)
Max. digging force**	lbf (kN according to ISO 6015)	1,014 (4.5)	1,012 (4.5)	2,046 (9.1)	2,810 (12.5)
Max. breakout force	lbf (kN according to ISO 6015)	2,021 (8.9)	2,001 (8.9)	4,204 (18.7)	4,226 (18.8)

Engine	Unit	803	803 dualpower	EZ17	ET20
Manufacturer	-	Yanmar		Yanmar	Yanmar
Model	-	3TNV74F		3TNV80F	3TNV80F
Туре	-	Liquid-cooled 3-cylinder diesel engine	Drive either with installed diesel engine (compare 803) or electric motor in HPU8 drive unit	Liquid-cooled 3-cylinder diesel engine	Liquid-cooled 3-cylinder diesel engine
Displacement	in ³ (cm ³)	60.6 (993)		77.3 (1,266)	77.3 (1,266)
Engine output	hp (kW)	15.5 (11.6)		17.9 (13.4)	17.9 (13.4)
Fuel tank capacity	gal (I)	1.8 (7)		5.8 (22)	6.3 (24)

Hydraulics	Unit	<mark>8</mark> 03	803 dualpower	EZ17	ET20
Hydraulic system/pumps	_	2 gear pumps		Load Sensing Hydraulic System/ 1 displacement pump	Double variable pump with 2 gear pumps
Max. flow rate	gal (I)/min	2.8+2.8 (10.7 + 10.7)	2.8+2.8 (10.7 + 10.7)	10.5 (39.6)	6.3+6.3+5.0+1.7 (23.8+23.8+19.1+6.5)
Operating pressure for work and drive hydraulics	psi (bar)	2,466 (170)	2,466 (170)	3,481 (240)	2,901 (200)
Operating pressure for slewing gear	psi (bar)	1,015 (70)	1,015 (70)	2,176 (150)	2,176 (150)
Auxiliary hydraulics, max. delivery rate	gal (I)/min	5.8 (22)	5.8 (22)	9.5 (36.1)	10.9 (41.5)

Travel gear	Unit	<mark>8</mark> 03	803 dualpower	EZ17	ET20
Ground clearance	in (mm)	5.1 (129)	5.1 (132)	6.1 (156)	6.7 (170)
Travel speed	mph (km/h)	1.1 (1.8)	1.1 (1.8)	3.0 (4.8)	2.5 (4.1)
Noise emissions	Unit	803	803 dualpower	EZ17	ET20
Sound power level (L _{wa})	dBA according to 2000/14/EC	93	93	93	93
Sound pressure level (L _{PA})	dBA according to ISO 6394	77	77	79	77

HPU8

_	LENGTH	WIDTH	HEIGHT	WEIGHT	ENGINE	PERFORMANCE	VOLTAGE	CURRENT CONSUMPTION
HPU8	36.6 in	28.3 in	39.4 in	423 lbs	3-phase electric motor	10.0 hp/ 7.5 kW	480 V	16 A

All information relates to the base machine. The right to make technical changes reserved.

* Basic machine + 10% fuel tank capacity ** Short dipper *** Dipper stick blade (ISO 6015), bolted on + high power bucked.

Technical data 39

EZ26	EZ36	ET42	EZ50	ET58
5,467-5,952 (2,480-2,700)	7,782–9.801 (3,530–4,446)	8,415–10,161 (3,817–4,609)	10,840–12,024 (4,617–5,454)	10,619–12,412 (4,817–5,630)
5,412 – 7,403 (2,455 – 3,358)	8,197 – 10,902 (3,718 – 4,945)	8,889–11,477 (4,032–5,206)	10,686 – 12,908 (4,847 – 5,855)	11,138–14,079 (5,052–6,386)
3,440 (15.3)	4,743 (21.1)	4,676 (20.8)	5,575 (24.8)	6,295 (28)
5,081 (22.5)	7,868 (35)	9,847 (43.8)***	8,272 (36.8)***	10,341 (46)***
EZ26	EZ36	ET42	EZ50	ET58
Yanmar	Yanmar	Perkins	Perkins	Perkins
3TNV80F	3TNV88F	403J-E17T	403J-E17T	403J-E17T
Liquid-cooled, 3-cylinder diesel engine	Liquid-cooled, 3-cylinder diesel engine	Liquid-cooled 3-cylinder turbo diesel engine	Liquid-cooled 3-cylinder turbo diesel engine	Liquid-cooled 3-cylinder turbo diesel engine
77.3 (1,266)	100.2 (1,642)	101.4 (1,662)	101.4 (1,662)	101.4 (1,662)
19.6 (14.6)	24.4 (18.2)	43.6 (32.5)	43.6 (32.5)	44.8 (33.5)
11.6 (44)	11.6 (44)	21.2 (80.3)	21.2 (80.3)	21.2 (80.3)
EZ26	EZ36	ET <mark>42</mark>	EZ50	ET58
Load sensing flow sharing/ 1 axial piston pump	Dual variable displacement pump, double hydraulic gear pump	Load sensing flow sharing/ 1 axial piston pump	Load sensing flow sharing/ 1 axial piston pump	Load sensing flow sharing/ 1 axial piston pump
17.4 (65.8)	11.2+11.2+6.3+3.0 (42.5+42.5+23.8+11.3)	23.8 (90)	33.3 (126)	34.9 (132)
3,481 (240)	3,481 (240)	3,553 (245)	3,553 (245)	3,844 (265)
2,843 (196)	2,828 (195)	2,988 (206)	3,031 (209)	3,031 (209)
11.9 (44.9)	17.4 (66.1)	19.5 (74)	19.2 (73)	19.8 (75)
EZ26	EZ36	ET42	EZ50	ET58

EZ26	EZ36	ET42	EZ50	ET58
10.4 (263)	10 (251)	11.8 (300)	13 (330)	13 (330)
2.7 (4.3)	3 (4.8)	3 (4.8)	2.7 (4.3)	2.7 (4.3)
			1	
EZ26	EZ36	ET <mark>42</mark>	EZ50	ET58
93	94	97	97	97
77	78	76	77	77

HYDRAULIC PUMP	OPERATING	HYDRAULIC	HYDRAULIC
DELIVERY RATE	PRESSURE	OIL TANK CAPACITY	HOSE LENGTH
5.2 gal/min	2,756 psi	2.5 gal	39.4 ft

Wacker Neuson – all it takes.



Concrete Technology



Pumps



Excavators



Compaction Equipment



Heaters



Wheel Loaders



Light Towers



Utility Track Loaders



Telehandlers



Generators



Skid Steer / Compact Track Loaders



Dumpers











Finance

Warranty

University

EquipCare

Genuine Spare Parts





0986280 November 2023

wackerneuson.com

Facebook





0

